

PVC & CPVC Y-STRAINERS

YS-2-0406

In-Line Protection of Process Equipment



Patent No. 5,582,439

In-Line Horizontal or Vertical Installation

Line fluid flow is diverted through the interior of the strainer to fully entrap sediment, dirt and debris in either horizontal or vertical installation.

Rugged PVC or CPVC Construction

Computer engineered design places strength where it's needed most. PVC or higher heat handling CPVC materials provide exceptional chemical and corrosion resistance.

Special PVC Clear-Body Option

Allows visibility of internal flow and easy monitoring of sediment accumulation in the strainer.

Convenient Removable Strainer Basket

Strainer easily unscrews from Y-body for quick cleaning of strainer screen.

Sample Engineering Specification

All sediment strainers shall be Y-type constructed from PVC Type I, ASTM D 1784 Cell Classification 12454 or CPVC Type IV, or ASTM D 1784 Cell Classification 23447. All O-rings shall be EPDM or FKM. All Y-strainers shall have replaceable PVC, CPVC or Type 316 stainless steel screens and O-ring sealed drain plugs with magnetic drain plug option. All threaded Y-Strainers shall have Special Reinforced (SR) threads. All Y-Strainers, sizes 1/2" - 2" shall be pressure rated to 150 psi, sizes 3" - 4" to 90 psi for water at 73° F, as manufactured by Spears[®] Manufacturing Company.

FKM is a registered trademark of Dupont Dow Elastomers.

Spears[®] Y-type sediment strainers are the perfect choice for in-line removal of suspended solids, sediment, dirt and debris. Convenient removable strainer allows quick cleaning with an assortment of screen mesh sizes to meet a variety of application needs. Spears[®] Y-Strainers are produced from PVC Gray, PVC Clear for fluid visibility and CPVC Gray for higher temperatures. Available with socket, Special Reinforced (SR) threads, flanged, or True Union socket and SR threaded end connectors in IPS sizes 1/2" - 4".



EPDM or FKM O-ring Options

Choice of high grade EPDM or FKM O-rings allows application specific selection for optimum chemical resistance.

Full Service Pressure Rating

Sizes 1/2"- 2" Pressure Rated to 150 psi @ 73° F Sizes 3" - 4" to 90 psi @ 73° F

PVC, CPVC and Stainless Steel Strainer Screen Assortment Options

Standard Y-Strainers are assembled with 1/32" perforation (20 Mesh) PVC screens for PVC Strainers and CPVC Screens for CPVC Strainers. Optional perforation sizes and 316 Stainless Steel Mesh Screens are available.

Standard or Optional Magnetic Drain Plug for Quick Flushing

Standard plug easily removes for quick flushing of strainer or installation of a bleed-off valve. Optional magnetic plug traps ferrous metal particles inside strainer.

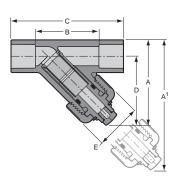


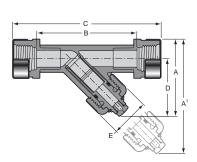


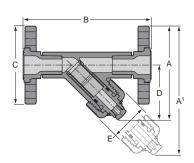
PROGRESSIVE PRODUCTS FROM SPEARS[®] **INNOVATION & TECHNOLOGY** Visit our web site: www.spearsmfg.com

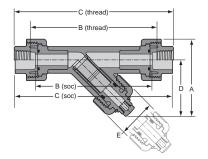
Strainer Screen Mesh Options

Stock Y-Strainers are assembled with standard 1/32" (20 mesh) perforated PVC or CPVC Screens. Type 316 stainless steel screws are available. PVC and CPVC screens are perforated; stainless steel screens are wire mesh. Additional stainless steel mesh screen sizes can be custom ordered, down to 400 mesh.









Mesh	Sieve Opening Size (in.)	Perforation Designation (inch)
8 Mesh	0.094	3/32
12 Mesh	0.062	1/16
20 Mesh	0.033	1/32
30 Mesh	0.024	Use Mesh No.

Socket Y-Strainer Dimensions & Weights

Naminal		Dimensio	Approx. Wt. (Lbs.)					
Nominal Size	A ¹	Α	В	С	D	Е	Socket	
0120						E	PVC	CPVC
1/2	5	3-1/16	1-9/16	3-3/8	2-9/16	1-5/8	.31	.33
3/4	5-3/4	3-11/16	2	4	3	2	.50	.53
1	6-7/8	4-7/16	2-1/2	4-3/4	3-5/8	2-1/4	.85	.90
1-1/4	8-5/32	5-5/16	3-1/16	5-9/16	4-1/4	2-13/16	1.21	1.28
1-1/2	9-1/8	6	3-9/16	6-5/16	4-7/8	3-3/16	1.66	1.76
2	11-3/4	7-5/8	4-1/2	7-1/2	6-3/16	3-1/2	2.96	3.10
3	15	9-11/16	6-9/16	10-5/16	7-5/8	5-1/8	5.34	5.64
4	19-11/16	12-1/2	8-5/8	13-1/8	9-7/8	6-9/16	9.97	10.45

SR Threaded Y-Strainer Dimensions & Weights

Newingl		Dimensio	Approx. Wt. (Lbs.)					
Nominal Size	A ¹	А	В	С	D	Е	SR Threaded	
0120							PVC	CPVC
1/2	6-1/2	4-11/16	3-5/8	5-1/16	4	2-3/8	.31	.33
3/4	7-5/8	5-7/16	4-3/8	5-13/16	4-9/16	2-3/8	.50	.53
1	8-5/8	6-1/8	5-3/16	7	5-1/8	2-3/8	.85	.90
1-1/4	11-1/8	7-3/4	6	7-15/16	6-1/2	3-1/2	1.21	1.28
1-1/2	12-1/4	8-7/8	6-15/16	8-13/16	7-1/2	3-1/2	1.66	1.76
2	14-1/16	10-3/16	8-1/8	10-1/8	8-1/2	3-1/2	2.96	3.10
3	20	14-13/16	11	14-1/4	12-7/16	6-5/8	5.34	5.64
4	25-13/16	18-1/2	14	14-3/4	15-5/8	7-15/16	9.97	10.45

Flanged Y-Strainer Dimensions & Weights

Mansingl		Approx. Wt. (Lbs.)						
Nominal Size	A ¹	Α	В	С	D	E	Flanged	
0120						E	PVC	CPVC
1/2	5-13/16	4-3/16	5-11/16	3-1/2	2-1/2	1-5/8	.82	.85
3/4	7-1/8	5	6-7/16	3-7/8	3-1/8	2	1.23	1.28
1	8-3/16	5-3/4	7-1/4	4-1/4	3-5/8	2-1/4	1.70	1.81
1-1/4	9-7/16	6-9/16	8-1/8	4-5/8	4-9/32	2-13/16	2.40	2.52
1-1/2	10-7/16	7-3/8	9-3/16	5	4-7/8	3-3/16	3.07	3.25
2	13-1/4	9-1/8	10-3/8	6	6-3/16	3-1/2	5.20	5.42
3	16-21/32	11-3/8	12-1/32	7-1/2	7-5/8	5-1/8	9.44	10.07
4	21-19/32	14-5/16	14-9/16	9-1/16	9-7/8	6-9/16	14.87	16.15

Note: 4" flanged Y-strainer uses split flange ring

True Union Y-Strainer Dimensions & Weights

Manufact		Dimension Reference (inches, ± 1/16)									
Nominal Size	A ¹	Α	В		С		D	Е	Union		
0120	A		Socket	SR Thread	Socket	SR Thread		E	PVC	CPVC	
1/2	5	3-7/16	5-1/8	5-1/2	6-7/8	7	2-1/2	1-5/8	.49	.53	
3/4	6-3/16	4-1/8	5-7/8	6-7/16	7-7/8	7-7/8	3	2	.80	.85	
1	7-5/16	4-7/8	6-1/2	7-3/8	8-3/4	9	3-5/8	2-1/4	1.13	1.20	
1-1/4	8-5/8	5-13/16	7-7/16	6-3/16	9-15/16	10-1/8	4-1/4	2-13/16	1.84	1.90	
1-1/2	9-3/4	6-5/8	8-3/16	9	10-15/16	10-15/16	4-7/8	3-3/16	2.44	2.52	
2	12-7/16	8-15/16	9-7/16	10-13/16	12-7/16	12-13/16	6-3/16	3-1/2	4.33	4.45	
3	16-1/6	10-3/4	12-3/16	13-15/16	16	16-3/4	7-5/8	5-1/8	10.35	10.55	
4	20-15/16	13-3/4	15-5/16	17-1/2	19-13/16	20-1/2	9-7/8	6-9/16	18.51	18.80	



SPEARS® MANUFACTURING COMPANY • CORPORATE OFFICE 15853 Olden St., Sylmar, CA 91342 • PO Box 9203, Sylmar, CA 91392

(818) 364-1611 • www.spearsmfg.com





© Copyright 2010 Spears® Manufacturing Company. All Rights Reserved. Printed in the United States of America 10/10.

YS-2-0406